

360 Degrees And Video Product Viewer

Thank you for purchasing my plugin. If you have any questions that are beyond the scope of this help file, please feel free to email via my user page contact form here. Thanks so much!

Created: 19/9/2015 | By: Magenest | Email: support@magenest.com | Support Portal: <http://servicedesk.izysync.com/servicedesk/customer/portal/132>

Introduction

Woocommerce 360 degrees and video product viewer from Magenest is a plugin that allows you to add both 360 degrees view and video view for all of your products in your website in a non-obtrusive way.

For more details, live-demo and user reviews, please visit: <http://store.magenest.com/woocommerce-plugins/woocommerce-360-degrees-and-video-product-viewer.html>

Features

- Easy to use and install
- Insert inline video embeds into both extra meta box and extra tab to upload videos
- Add unlimited images into an extra tab to build 360 spin effect
- Video loads as inline embedded videos in place of product images when customer click to Video button
- Images 360 will be shown in place of product images when customer click to Spin 360 button
- This module works with any theme

System Requirements

Your store should be running on WPML or Wordpress 2.2.x - 2.4.x and Wordpress 4.1 - 4.3.

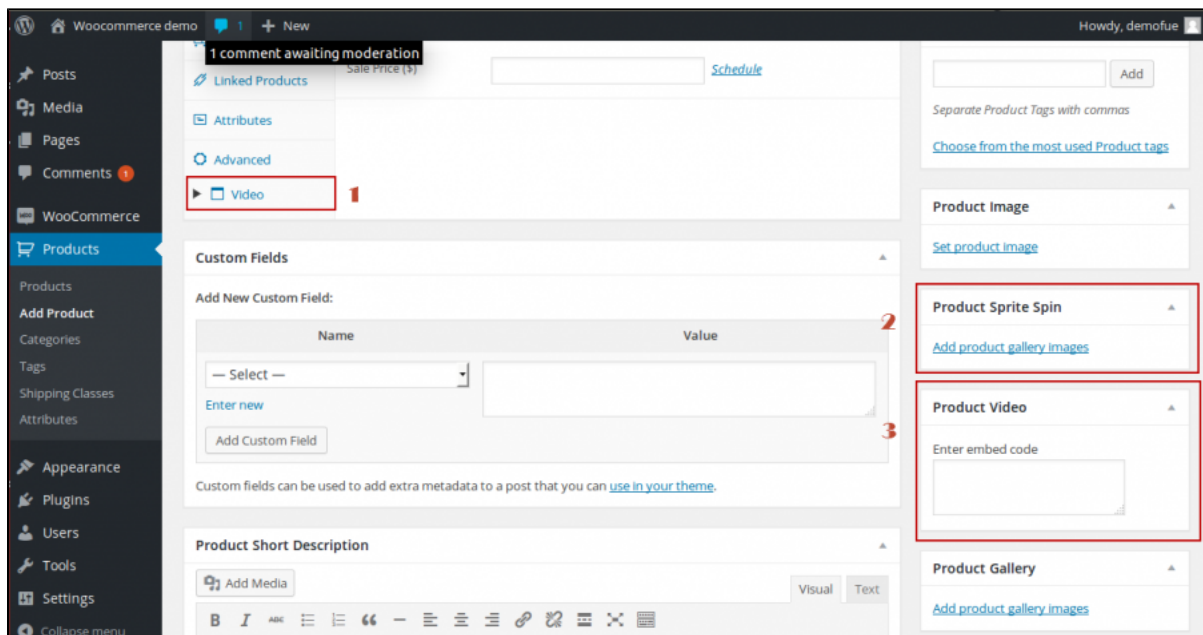
Video tutorial

Configuration

You can access plugin page by login in backend . Click **Products > Add Product**

After activating the plugin, you'll find a new extra tab in product tabs and two new meta boxes on the the edit screen for single products, directly above the gallery meta box on the right side.





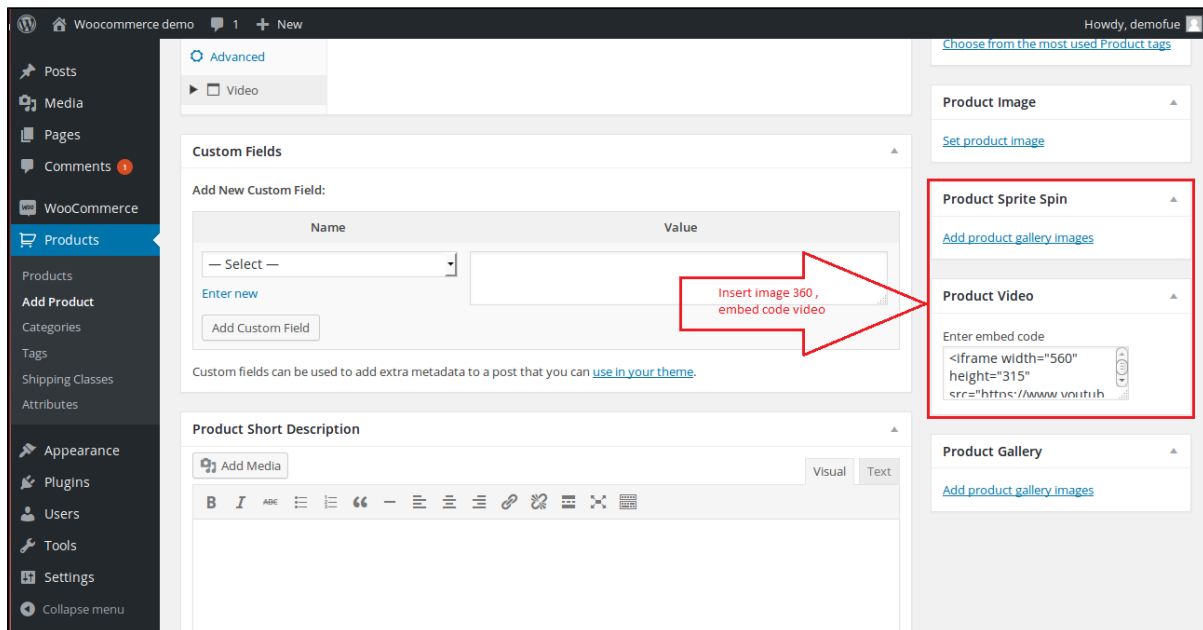
- **Video** : you need insert embed code youtube to box (show in video review)
- **Product Spite Spin** : Click Add product gallery images to create image 360

Note : You'll then need to add your product's images. When you're viewing them within your computers file explorer / finder window, try have them in the correct order you want them to be displayed in (*normally this would be alphabetically like product-1.jpg, product-2.jpg, etc. so just keep in the right order*) and then upload them in the Media Upload window.

- **Product Video** : you need insert embed code youtube to box (show in video button of product)

Example of usage

- **Insert images and embed code youtube (this video shows in place of product images) to meta box**



Home / I watch



Gallery

spin 360

video

I watch

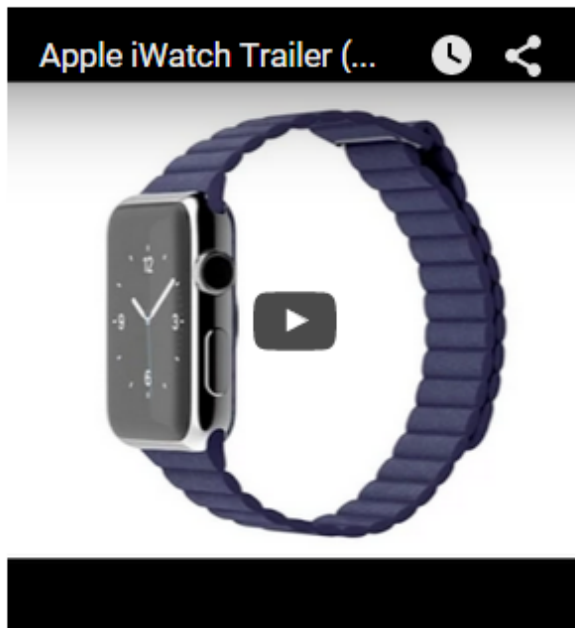
\$590.00

1

Add to cart



Home / I watch



Gallery

spin 360

video

I watch

\$590.00

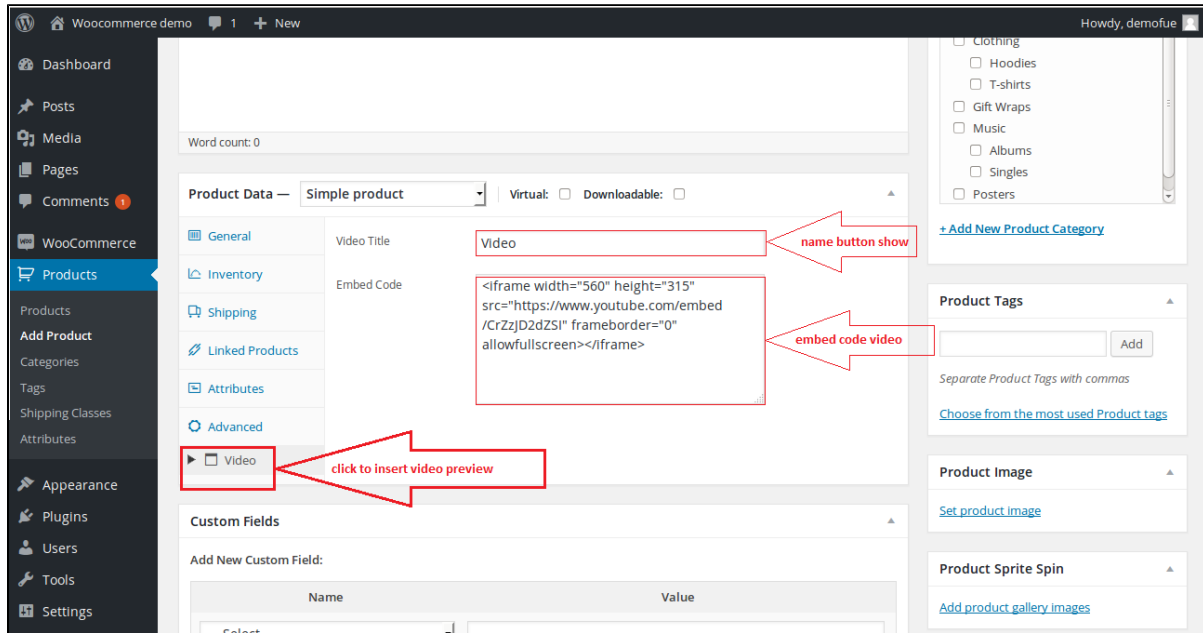
1

Add to cart

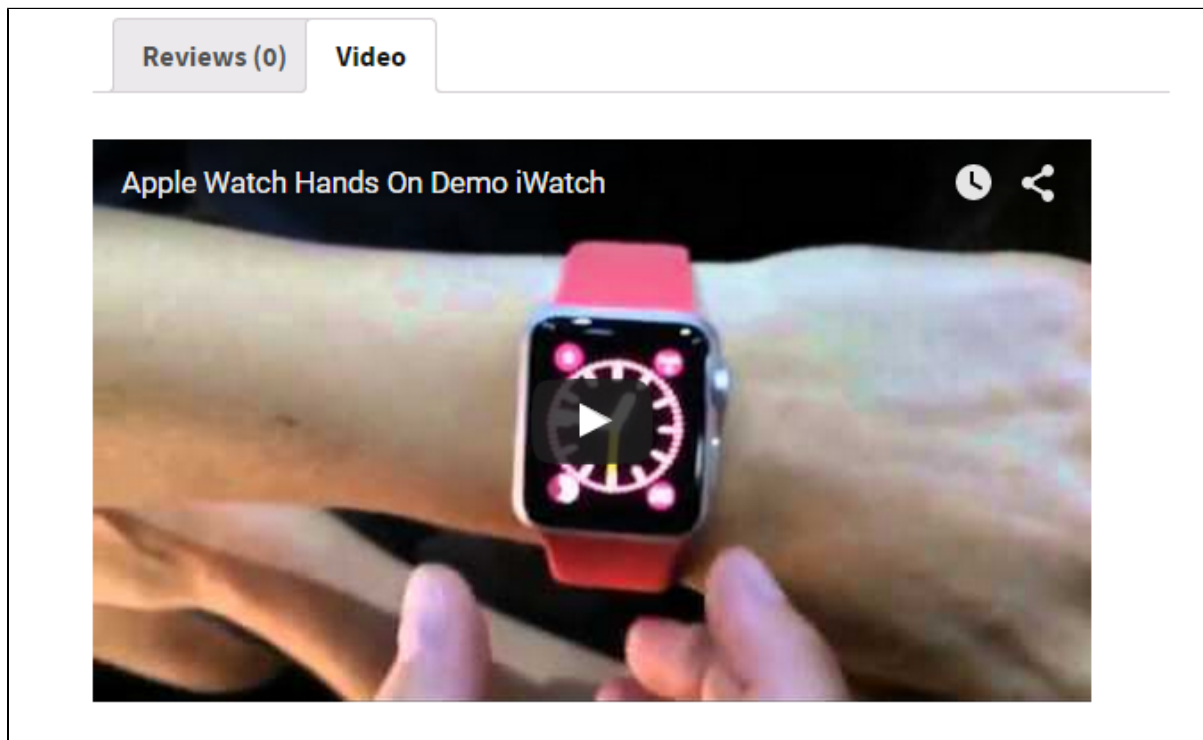
Reviews (0)

Video

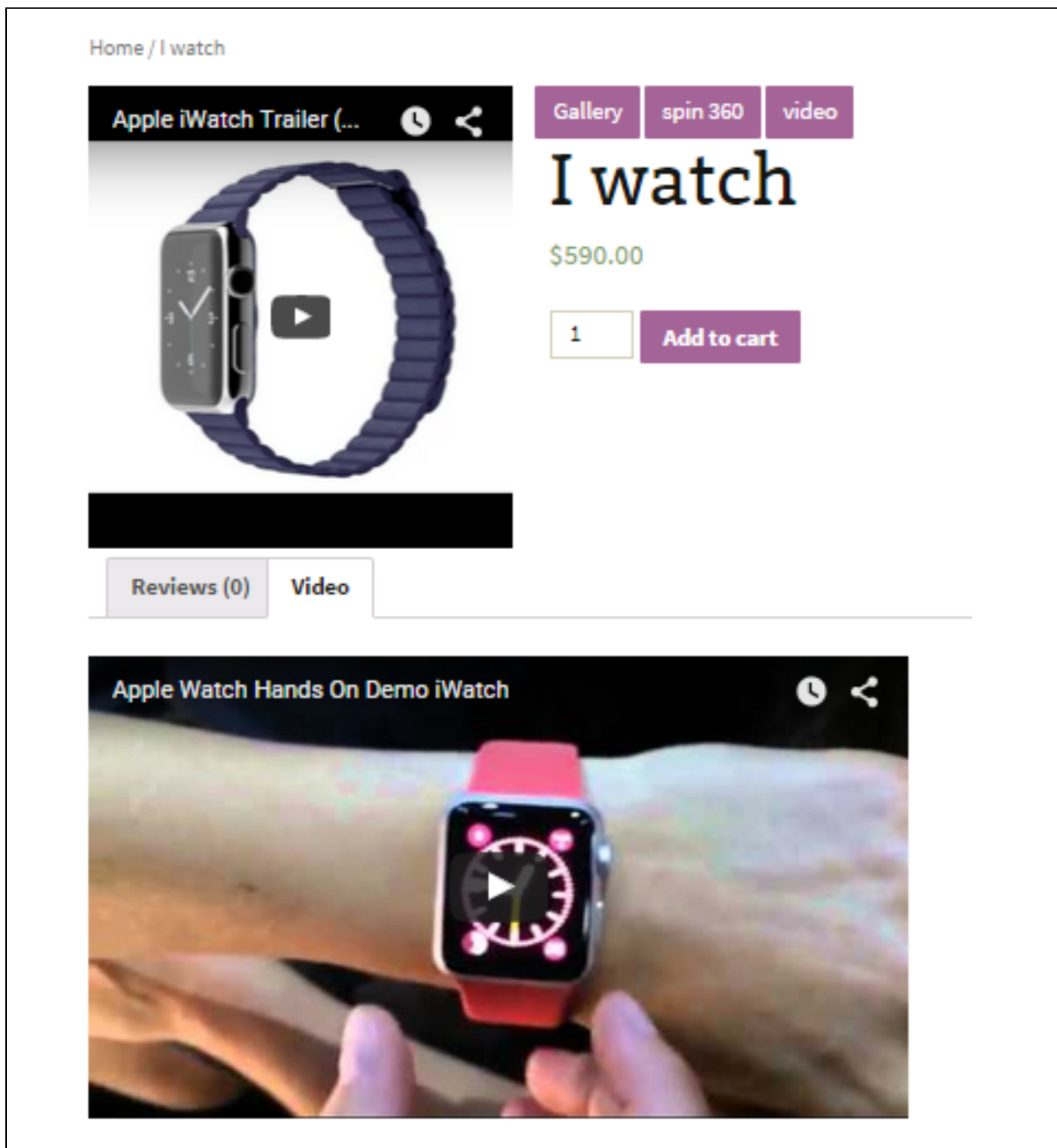
- Insert embed code youtube (video show in product review)



The screenshot shows the WooCommerce product editor interface. The left sidebar contains navigation links for Dashboard, Posts, Media, Pages, Comments, and WooCommerce. The 'Products' section is expanded, showing options like Add Product, Categories, Tags, Shipping Classes, and Attributes. The main content area is titled 'Product Data' and shows 'Simple product' selected. The 'Video' tab is active, displaying a 'Video Title' field with the text 'Video' and an 'Embed Code' field containing a YouTube embed code. Red arrows point to the 'Video' tab, the 'Video' title, and the 'Embed Code' field. The right sidebar shows product categories, tags, and image settings.



- Display for frontend



Update

- When a bug fix or new feature is released, we will provide you with the module's new package.
- All you need to do is repeating the above installing steps and uploading the package onto your store. The code will automatically override.
- Flush the config cache. Your store and newly installed module should be working as expected.

Support

- Magenest offers the response time can be up to **3-5 days**.

- We offers **lifetime support free for all of our paid products**. Support includes answering questions related to our products, bug/error fixing to make sure our products work well in your site exactly like our demo.
 - Support **DOES NOT** include other services as customize our product to fit your own needs, installation service, uninstallation service. We **ONLY** support you with exist features of module
-

Once again, thank you for purchasing our extension. If you have any questions relating to this extension, please do not hesitate to contact us for support.

Magenest